**20 23** 

## Live FM: FAN MONITOR

**Edition** 

An analysis of attitudes and behaviors of music fans in Germany towards technology innovation and sustainable consumption.

FRANCISCO TIGRE MOURA
DAMIAN LESCHIK



LIVE FM: FAN MONITOR is an applied research project initiated in 2020, funded by IU University of Applied Sciences through the "IU Kompass". Its mission is to develop and share research findings in an accessible format, and contribute to discussions on timely issues in the entertainment sector.

LIVEINNOVATION.ORG is an independent academic initiative founded by Francisco Tigre moura in 2017. It is a platform to support and inspire students through educational content. It is also a way to connect with scholars and industry stakeholders. The main areas of interest involve marketing, consumer behaviour and sustainable consumption; artificial creativity; and technology experiences. All mainly applied to contexts of live hedonic experiences.

LIVEINNOVATION.ORG

## TABLE OF CONTENTS

01

**WELCOME** 

02

**EXECUTIVE SUMMARY** 

03

**METHODOLOGY** 

03

SAMPLE PROFILE

06

TECHNOLOGY INNOVATION

08

ARTIFICIAL INTELLIGENCE AND CREATIVITY

11

VIRTUAL REALITY EXPERIENCES

14

FACIAL RECOGNITION TECHNOLOGIES

17

SUSTAINABLE CONSUMTPION

18

INTEREST IN SUSTAINBILITY AND CLIMATE CHANGE

20

SUSTAINABLE CONSUMPTION DURING CONCERTS

23

COMMUNICATING SUSTAINABILITY

26

POLICY RECOMMENDATION FOR POLICY MAKERS

28

CONTACT, REFERENCE AND FUNDING

30

OTHER PUBLICATIONS AT LIVEINNOVATION.ORG

## ACADEMIC TEAM





#### PROF. DR. FRANCISCO TIGRE MOURA IU UNIVERSITY OF APPLIED SCIENCES (GERMANY)

Ph.D in Marketing (University of Otago, New Zealand). Professor of Marketing at IU University of Applied Sciences (Germany), researcher, consultant and speaker.

Founder of liveinnovation.org and passionate about everything that involves Music, Marketing, Technology and the Future.

francisco.tigre-moura@iu.org



PROF. DR. DAMIAN LESCHIK
IU UNIVERSITY OF APPLIED SCIENCES (GERMANY)

Ph.D in Business Adminstration (Charles Sturt University, Australia). Professor of Marketing at IU University of Applied Sciences (Germany).

Senior management experience, responsible for creative marketing & sales solutions, development of innovative products & processes.

damian.leschik@iu.org

## **PREVIOUS EDITIONS**





### Live FM: FAN MONITOR

#### **Technology innovation**

- Facial recognition technologies
- Artificial intelligence
- Virtual reality

#### Sustainable consumption

- Own behavior and attitudes
- Communication
- Perception of events





## Live FM: FAN MONITOR

#### **Edition**

#### **Technology innovation**

- Facial recognition
- Artificial intelligence
- Virtual reality

#### **Environment and society**

- Sustainability
- Climate change
- Politics

#### Attendance and tickets

- Concert attendance
- Ticket purchase
- Risk perception

#### **Marketing and consumption**

- Streaming
- Vinyl products





#### 20 Live FM: **FAN MONITOR**

#### **Edition**

#### **Covid 19 and attendance**

- Risk perception
- Experience expectations Artificial intelligence

- Ticket purchase
- Ticket cancellation
- Branding

#### **Technology innovation**

- Virtual reality
- Purchase behaviour Instagram lives
  - Future innovations

### 20 Live FM: 23 FAN MONITOR

**Edition** 



## WELCOME!

2023 marked another dynamic chapter for the live entertainment sector, bringing forth a wave of extraordinary possibilities and unforeseen challenges. Especially as a result of artificial creativity.

Advancements in automation and artificial creativity continued to reshape the music industry, with the wide adoption of innovative tools at a remarkable pace. The advances made in enhancing human creativity were balanced against the ongoing debates surrounding the application of facial recognition technology at live events. This year's report continues to discuss these topics and shed light on the changes that the live music sector has been facing.

In view of this fast moving reality, the 2023 edition of the Fan Monitor applied the same measurements as the 2022 edition, with the aim of allowing for longitudinal insights in future publications. More than ever before, it is crucial to understand the magnitude and direction of these changes.

Also, 2023 was the final year of funding for the project. So it is still uncertain whether there will be a 2024 edition of the Live FM: Fan Monitor. In case you wish to collaborate or fund it, please contact us.

But for now I hope you will find the report easy to follow, insightful and relevant. Enjoy!

Cheers.

Francisco Tigre Moura

## EXECUTIVE SUMMARY

#### 2023 Edition

The 2023 edition of the Live FM: Fan Monitor revealed important findings regarding the perceptions of music fans in Germany and reinforced findings from last year's edition.

#### Technology & innovation.

Regarding artificial intelligence (AI), respondents remain somewhat positive towards its implementation in music. However, educational level, and interest in technology innovation, are strong predictors of acceptance.

Virtual reality (VR) is still perceived as a cutting-edge technology, and ownership and used increased. The interest in consuming music related content in VR also remains rather low. Males remain as main adopters.

Facial recognition technologies (FRT) and personal privacy remains a very important issue. Acceptance of its use during hedonic events remains very negative. Overall, fans still demand venues to inform if it is being used.

#### Sustainable consumption.

Attitude towards sustainability and climate change remains very positive. However, it is not clearly reflected in actual sustainable consumption behavior during concerts. In general, respondents reported having made mostly minor changes in consumption behaviors. Male respondents reported much more often sustainable behavior when compared to 2022.

As in 2022, most common sustainable consumption behaviours were mobility, litter disposal, electronic tickets and plastic reduction. More advanced practices, such as carbon offsetting for flights or purchase of circular merchandise, were considerably less common.

Finally, respondents still believe artists can influence fans to behave sustainably and that it is their role to do so. Once again, educational level was an important factor to predict the acceptance of musicians in raising awareness to sustainability related issues.

## METHODOLOGY

2023 Edition

The data here presented was collected online and offline in Germany during the months of August and November 2023. The measurements were defined through discussions with scholars and industry stakeholders. The population of the study was defined as active music concert goers, based on their frequency of attendance in 2022.

For the data collection, non-probability sampling techniques were applied. In specific, convenience, snowball and voluntary response sampling methods. The survey was distributed directly and indirectly on university mailing-lists, shared on social media platforms of the institutions and of the researchers, to industry stakeholders and on Livelnnovation.org. Moreover, data was also gathered through Talk Online Panel, for voluntary response sampling.

The project is funded by IU University of Applied Sciences, through the "IU Kompass". Gift vouchers were raffled to motivate participation. A total of 1,107 respondents answered the survey. After data screening, a final valid sample of 1,008 respondents over 18 years old was used for the analysis. All analysis were conducted on SPSS V25 and tests included descriptive statistics, cross-tabulation, Chi-Square, One-way ANOVA, correlation and independent Samples t-Test.

## LIMITATIONS & NOTES FOR INTERPRETATION

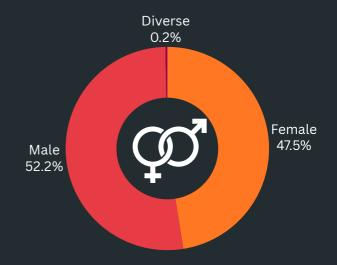
First, attitude and intentions represent only an indication of future behavior. Often, such indications are not reflected in actal behavior. Also, the application of non-probability sampling techniques and the recruitment of participants through online panels may also represent a limitations of the study. Finally, findings are not representative of the German population, and thus, results cannot be generalized.



## SAMPLE 2023 Edition



1,008
Valid respondents residing in Germany





**38.4%** respondents ranged between 18 and 34 years of age

38.8%
respondents ranged between
35 and 52 years of age





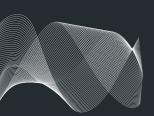


of respondents attended **1-3** concerts in the last 12 months


6.8% of respondents attended **7 or more** concerts in the last 12 months

## SAMPLE 2023 Edition

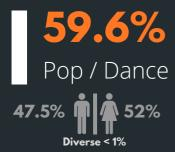




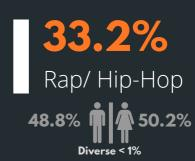
## Most Preferred Music Genres



Respondents could choose up to 3 music genres



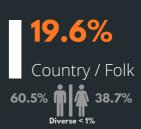
















Further analysis revealed significant statistical associations between **age** and the following genres:


- Classical / instrumental (p=.025)
- Blues / Jazz (p=.000)
- Electronic / techno (p=.000)
- Rap / Hip-hop (p=.000)
- Rock / Hard rock (p=.000)





Further analysis revealed significant statistical associations between **educational level** and the following genres:

- Classical / instrumental (p=.000)
- Blues / Jazz (p=.000)
- Country / Folk (p=.000)
- Electronic / techno (p=.002)



## TECHNOLOGY & INNOVATION

**01** R Q

### RATIONALE OF QUESTIONS

The 2023 edition of the monitor measured the exact same factors related to technology and innovation as the previous edition. They are described as follows:

- Artificial intelligence (AI). One of the many applications of AI
  in music is for the composition process of songs. Algorithms
  can identify patterns withing musical structures, and thus,
  create autonomously or in collaboration with humans,
  completely new songs. But does the use of AI make artists
  more creative? How familiar are fans with AI? Would it
  disappoint them to know their favourite artists is using AI to
  compose songs?
- Virtual reality (VR). Virtual reality has long enabled humans to experience fully immersive virtual experiences. In the case of the music industry, it could potentially represent an extraordinary new revenue stream. But how many people even have VR glasses? Do fans even consider VR a cuttingedge technology? Would they be interested in consuming music related products in VR?
- Facial Recognition Technologies (FRT). Facial recognition technologies have enabled not only the identification of humans based on facial traits, but also the understanding of emotions and even personality traits. In the context of live entertainment, it is often communicated as an important tool to enhance safety. But would fans enjoy the experience knowing that they can be easily identified? How much does their personal privacy matter to them? And would they feel safer?

## 2023 Edition





#### INTEREST IN TECHNOLOGY INNOVATION

Overall interest in technology and innovation. Items measured in a 1 (Not at all interested) - 5 (Very high) Likert type scale.

18-25 years 3.46 26-34 years 3.73 35-43 years 3.66 44-52 years 3.52 53-61 years 3.51 62-70 years



70 + years

of respondents are very and **extremely** interested in technology and innovation.



2.00

of respondents in are **not at all** interested in technology and the



No significant statistical differences were found when comparing the perceptions of respondents with different educational levels.



Male respondents (mean: 3.90) were significantly more interested than **female** respondents (mean: 3.22) in technology and innovation.

3.17

2023 Edition

O1 TECHNOLOGY & INNOVATION

ARTIFICIAL INTELLIGENCE & CREATIVITY



## RESULTS 2023 Edition




#### ARTIFICIAL INTELLIGENCE & CREATIVITY

#### To which extent to you agree with the following statements?

Items measured in a 1 (Fully disagree) - 5 (Fully agree) Likert type scale.

I am familiar with artificial intelligence
Artists using AI to compose music are creative
I feel positive about the use of AI in the music industry
Artists using AI to compose music are less skillfull
Music composed with AI is as meaningful as composed by humans





Further analysis revealed a **moderate positive correlation** between "interest in technology and innovation" and:

- Familiarty with AI (r=.506, p<.000)
- Artists using Al being creative (r=.353, p<.000)</li>
- Music composed with AI is as meaningful as composed by humans (r=.376, p<.000)</li>
- I feel positive about the use of Al in the music industry (r=.414, p<.000)

Further analysis revealed important



Male respondents (mean: 3.65) rated significantly higher in **familiarity with AI** than female respondents (mean: 3.13).

### I feel positive about the use of AI in the music industry | March | M

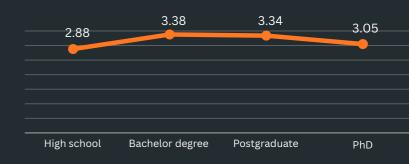
Items measured in a 1 (Fully disagree) - 5 (Fully agree)
Likert type scale.



significant differences between individuals with different educational backgorunds and how they felt towards the use of Al in music.

#### In short:

- Level of education was positively related to the familiarity towards AI (the higher the educational level, the higher the familiarity).
- Level of education was negatively related to feeling positive about the use of AI in the music industry (respondents with very low educational level felt more negative).

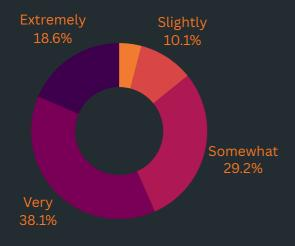


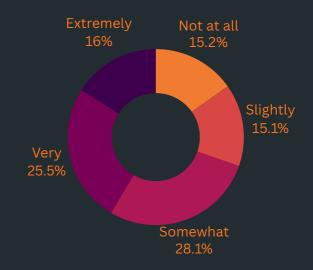
## RESULTS 2023 Edition

O1 ARTIFICIAL INTELLIGENCE & CREATIVITY

How aware are you that AI can compose original music without human input?

How dissapointed would you feel if your favorite artist(s) used AI to compose original music?







Further analysis revealed a **moderate positive correlation** between "interest in technology and innovation" and:

• Being aware that AI can compose original music (r=.408, p<.000)



Further analysis revealed **no correlation** between "interest in technology and innovation" and:

• Feeling dissapointment if your favorite artist uses AI (r= -.088, p<.052)



No significant statistical differences were found when comparing respondents of different genders towards how they would feel if their favorite artist used Al for composing.



of respondents in Germany are **not at all aware** that Al can compose original
music without human input.



Male respondents (mean: 3.76) rated significantly higher in awareness of Al in composing music than female respondents (mean: 3.13).



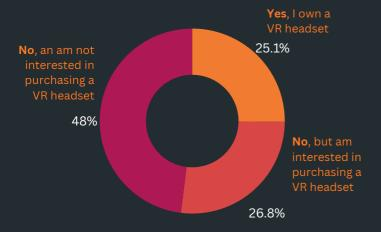
## RESULTS

2023 Edition

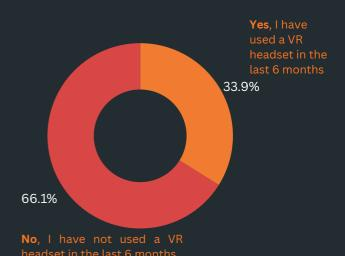


VIRTUAL REALITY EXPERIENCES

#### Do you currently own VR googles?



#### Have you used a VR headset in the last 6 months?



Who currently owns a VR headset?



71.3% Males and 28.7% Females



80.2%

are respondents ranged between 26 and 43 years of age



66.0%

are respondents hold a Bachelor or Postgraduate degree

Who has used a VR headset in the last 6 months?



67.6% Males, 31.9% Females



67.2%

are respondents ranged between 18 and 34 years of age



61.3%

are respondents hold a Bachelor or Postgraduate degree

## RESULTS 2023 Edition VIRTUAL REALITY EXPERIENCES

#### To which extent to you agree with the following statements?

Items measured in a 1 (Fully disagree) - 5 (Fully agree) Likert type scale.





of respondents in Germany agree or fully agree that virtual reality is a **cutting-edge technology**.



Further analysis revealed a **small positive correlation** between "interest in technology and innovation" and:

• VR is a cutting-edge tech (r=.292, p<.000)



Further analysis revealed a **moderate positive correlation** between "interest in technology and innovation" and:

- Being interested in consuming music related content in VR (r= -.461, p<.000)</li>
- Virtual concerts can be almost as fun as in "real-life" (r=.419, p<.000)
- Paying for concerts in VR is a good way to spend my money (r=.404, p<.000)</li>

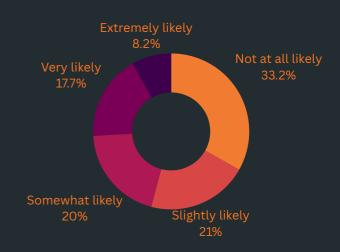



#### Several significant statistical differences were

**found** when comparing perceptions of respondents of different genders towards virtual reality. In short, male respondents responded more positively towards:

- Interested in consuming music VR content
- VR concerts can be as fun as real-life ones
- Paying for concerts in VR is a good way to spend my money
- Likely to use VR in the next 3 months

#### How likely is that you will use VR technology in the next 6 months?





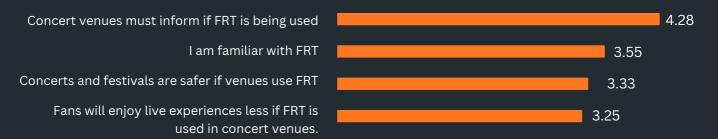


FACIAL RECOGNITION TECHNOLOGIES



#### To which extent to you agree with the following statements?

Items measured in a 1 (Fully disagree) - 5 (Fully agree) Likert type scale.





of respondents in Germany believe concert venues **must inform if FRT is being used during the event.** 



of respondents in Germany disagree or fully disagree that venues will be safer when using FRT.



of respondents in Germany agree or fully agree that fans will enjoy less if FRT is used ina venue.



Further analysis revealed a **moderate positive correlation** between "interest in technology and innovation" and:

- Familiarty with FRT (r=.491, p<.000)
- Concerts being safer is FRT is used (r=.310, p<.000)</li>



Further analysis revealed a **small positive correlation** between "interest in technology and innovation" and:

- Fans enjoying less concerts with FRT (r=.163, p<.000)
- Venues must inform if FRT is used (r=.111, p<.000)</li>



Respondents **over 62 years of age** were significantly less familiar with FRT than all other age groups.



Male respondents (mean: 3.76) rated significantly higher **familiriarity with FRT** than female respondents (mean: 3.31).

## KEY INSIGHTS



## **TECHNOLOGY** & INNOVATION

- Artificial intelligence (AI). In general, respondent's awareness of AI being used for music composition increased compared to 2022 and are rather accepting of it. Educational level, and especially interest in technology innovation, remain as the strongest factors for the acceptance of artificial creativity in music. Overall, implementation of AI in music must consider context and profile of the audience.to be the strongest factors for the acceptance of artificial creativity in music. Overall, implementation of AI in music must consider context and profile of the audience.
- Virtual reality (VR). VR remains being perceived as a cutting-edge technology, and the ownership and useage of VR devices has increased compared to 2022. The interest in consuming music content in VR also remains low. Virtual experiences are also perceived as not being as enjoyable as real-life ones, although gender differences were found. Thus, raises concerns towards the development of content for the metaverse. In sum, much further research is needed to enhance the adoption of VR in the music sector and outside of it.
- Facial recognition technologies (FRT). Results confirm the tendencies foundd last year. Personal privacy remains a very important issue and the perception towards FRT during hedonic experiences remains rather negative, and fans demand venues to inform if it is being used. It remains unclear whether it affects the enjoyment of live experiences. Age remains an important factor and senior respondents are less familiar. In sum, its implementation must be made with great care, with clear communication to fans.





### SUSTAINABLE CONSUMPTION

02

## RATIONALE OF QUESTIONS.

The 2023 edition of the monitor measured the exact same three factors related to sustainable consumptionas as the previous edition. They are described as follows:

- Attitude towards sustainability and climate change. The
  world is facing unprecedented environmental challenges.
  Sustainable production and consumption are pivotal steps
  in contributing to a healthy environment. But do fans even
  consider sustainability to be an important topic? To which
  extent to they consider climate change to be a threat to
  humankind? Do they think, for example, that the music
  industry should do more to promote sustainable
  behaviours?
- Sustainable consumption behaviours during concerts. Concerts represents a form of hedonic experiences. In such moments we often forget about the consequences of our behaviours, mostly due to the high affective responses. So how to fans evaluate their sustainable consumption behaviours during live concerts? Which specific sustainable behaviours have they mostly adopted? And how to they evaluate the actions taken by the industry to deliver sustainable live events?
- Communicating sustainable consumption. We are far from reaching the sustainable development goals. One of the main reasons is communication. In this context, artists can truly help. But how do fans feel when artists promote content related to climate change and sustainability? Do they find it risky for artists to be involved in such topics?

## SAMPLE 2023 Edition





### INTEREST IN SUSTAINABILITY AND CLIMATE CHANGE

Items measured in a 1 (Not at all interested) - 5 (Very high) Likert type scale.





of respondents are **very** and **extremely** interested in sustainability and climate change.



of respondents in are **not at all interested** in in sustainability and climate change.



80.8%

of respondents did **not** participated in any climate activism events in the last 12 months.

12.5%

of respondents participated in **1** or **2** climate activism events in the previous 12 months.

## RESULTS 2023 Edition

**02** SUSTAINABLE CONSUMPTION

Climate change represents a serious threat to humankind.

Items measured in a 1 (Fully disagree) - 5 (Fully agree) Likert type scale.






of respondents in Germany agree or fully agree that **climate change is a serious threat to humankind**.



of respondents in Germany fully disagree or disagree that **climate change is a serious threat to humankind**.

My individual consumption behaviors have little impact on the environment.

Items measured in a 1 (Fully disagree) - 5 (Fully agree) Likert type scale.



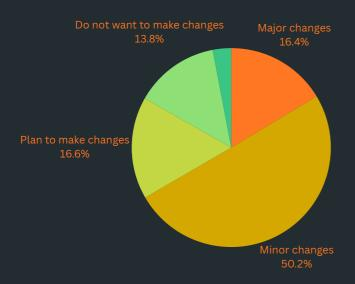


of respondents in Germany agree or fully agree that their consumption behaviors have little impact on the environment.


## RESULTS 2023 Edition

**02** SUSTAINABLE CONSUMPTION

Which statement best describes how much you have changed your lifestyle to be more sustainable?



Who has made major changes to be more sustainable?







SUSTAINABLE BEHAVIORS DURING CONCERTS

To which extent to you agree with the following statements?

Items measured in a 1 (Fully disagree) to 5 (Fully agree) Likert type scale.

Overall, I normally behave sustainably during concerts or festivals

Behaving sustainably during concerts improves my image towards others

I often forget about the consequences of my consumption behaviours when having fun

I have less fun, if trying to behave sustainably during moments of fun.

During moments of fun it is acceptable for people not to behave sustainably.



## RESULTS

2023 Edition



SUSTAINABLE CONSUMPTION DURING CONCERTS

### Regarding the last concert or festival you attended, which of these sustainable actions did you take?

Correctly disposed all personal litter



68.5%



Used digital ticket instead of printed paper



57.8%



Used a carpool or public transport



51.7%



Used a reusable drink bottle



46.6%



Read the environmental policies of the event



21.0%



Ordered mostly plant based food



18.2%



Purchased sustainable merchandise



13.0%



Tried to influence sustainable behaviors in others



10.1%



Offset flight when flying to the destination of the event




10.1%






## From your experience, how do you evaluate the efforts done by concert and festival organizers in the following sustainable actions?

Helping fans better dispose personal waste



Offering appealing plant based food options



Sustainable mobility before and after the event



Selling sustainably produced merchandise



Implementing reusable cup schemes



Reducing overall use of plastic



## 2023 Edition SUSTAINABLE CONSUMPTION DURING CONCERTS

## From your experience, how do you evaluate the efforts done by concert and festival organizers in the following sustainable actions?

Using renewable energy

Having environmentally friendly sponsors







To which extent to you agree with the following statements?

Items measured in a 1 (Fully disagree) to 5 (Fully agree) Likert type scale.

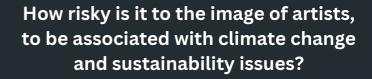


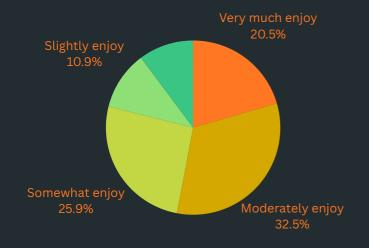


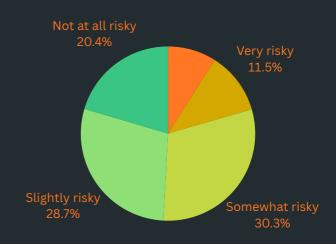
of respondents in Germany agree or fully agree that it is the role of artists to **raise awareness** towards climate and sustainability issues.

### ESULTS 2023 Edition COMMUNICATING SUSTAINABILITY

How much do you enjoy when your favorite artist promotes content related to climate change and sustainability?







Who does not enjoy when their favorite artist promotes sustainability and climate change?



56.9% Males, 43.1% Females (diverse



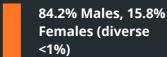
are respondents aged between 35 and 52 years



are respondents hold up to a high school degree

Who finds it risky for artists to be associated with climate change and sustainability issues?









are respondents aged between 35 and 52 years



are respondents hold up to a postgraduate degree



## KEY INSIGHTS

## 02

## SUSTAINABLE CONSUMPTION

- Attitude towards sustainability and climate change.
  The general attitude remains very positive, and similar
  across genders, age and educational levels. However, the
  attitude is not reflected in participation in climate
  activism events. Despite the interest, in general
  respondents reported having made only minor changes
  to their consumption behaviors. This years' editions also
  showed a much greater increase in attitude and behavior
  from male in comparison to 2022. This requires further
  investigation.
- Sustainable consumption behaviors during concerts. As in 2022, the positive attitude towards sustainability was not translated to actual behaviors. Sustainable consumption was mostly seen in practices such as sustainable mobility, litter disposal, electronic tickets and personal bottles for plastic reduction. More advanced practices, such as carbon offsetting or purchase of circular merchandise had very low adoption. In this year's edition male respondents reported to adopt sustainable behaviors much more often than before.
- Communicating sustainable consumption. Respondents still believe artists can influence behaviors and that it is their role to do so. Fans also do not believe it is risky for artists to do be associated with climate change and sustainability issues. Once again, educational level played a role in predicting the acceptance of musicians communicating sustainability related issues.

## **POLICY** RECOMMENDATIONS FOR POLICY MAKERS

20 Live FM: 23 FAN MONITOR

## POLICY RECOMMENDATIONS FOR POLICY MAKERS

### TECHNOLOGY & INNOVATION

- 1
- Artificial intelligence (AI): In view of the acceptance of artificial creativity in music, consider ways of ensuring authorship and copyrights for composers and/or programmers and protect existing rights.
- 2
- Artificial intelligence (AI): Consider ways of supporting artists, composers and music related institutions, negatively impacted by the further adoption of artificial creativity in music.
- 3
- Artificial intelligence (AI): Explore ways in which artificial creativity can be introduced in education to ensure familiarity and expertise.



5

#### **Facial recognition technologies**

**(FRT)**: Actively encourage venues and organizers to clearly communicate when, and how, FRT is implemented. E.g., how the data is stored, analysed, and the purposes of use.



## SUSTAINABLE CONSUMPTION

**Education**: Liaise with organizers to develop targeted communication strategies for individuals of different demographic profiles, to engage in sustainable consumption behaviors during live experiences.

Reward systems: Support organizers in implementing innovative incentive systems to drive faster adoption of sustainable consumption behaviors among individuals with positive attitude towards it during hedonic event experiences.

- Carbon offsetting: Develop strategies to encourage consumers to offset carbon emission when in transit to and from hedonic event experiences.
  - Circular products: Develop measures to encourage the production, selling and consumption of circular products in hedonic events.

#### Facial recognition technologies

**(FRT)**: Consider ways of supporting personal privacy in public spaces during live hedonic experiences, and of future use of sensitive consuemer data.



**Communication**: Liaise with artists and events to co-create messages to inspire sustainable consumption behaviours among music fans.

## CONTACT

For a copy of this report or more information regarding the project, please contact:

Prof. Dr. Francisco Tigre Moura at **francisco.tigre-moura@iu.org** or go to the Live FM: Fan Monitor page at LiveInnovation.org/fan-monitor

## REFERENCE

Tigre Moura, F.; Leschik. D. (2023). Live FM: Fan Monitor (2023 Edition). An analysis of attitudes and behaviors of music fans in Germany towards technology innovation and sustainable consumption. Retrieved from Live FM: Fan Monitor project, Germany: https://liveinnovation.org/fan-monitor

## **FUNDING**

The 2023 edition of the Live FM: Fan Monitor was funded by IU University of Applied Sciences, through the "IU Kompass" grant provided for Prof. Dr. Francisco Tigre Moura and Prof. Dr. Damian Leschik for 2021-2023.

# WOULD YOU LIKE TO COLLABORATE ON THE 2024 EDITION OF THE FAN MONITOR?

2023 was the final year of funding for the project (2021-2023). It is still uncertain whether there will be a 2024 edition of the Live FM: Fan Monitor. In case you wish to collaborate or fund it, please contact us.



PROF. DR. FRANCISCO TIGRE MOURA
IU UNIVERSITY OF APPLIED SCIENCES

francisco.tigre-moura@iu.org

## OTHER PUBLICATIONS

**DOWNLOAD AT: LIVEINNOVATION.ORG** 


#### **LIVE FM: FAN MONITOR**









#### **EDUCATIONAL MATERIAL**









## Research to collaborate. Educate to inspire.

LIVEINNOVATION.ORG